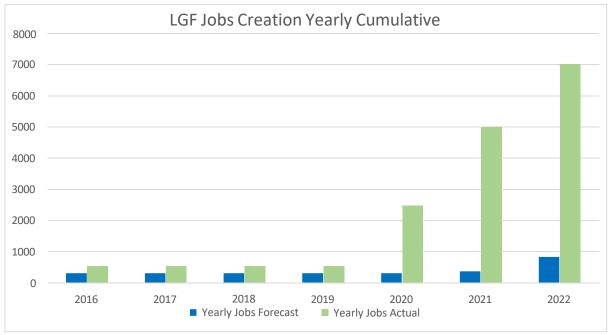
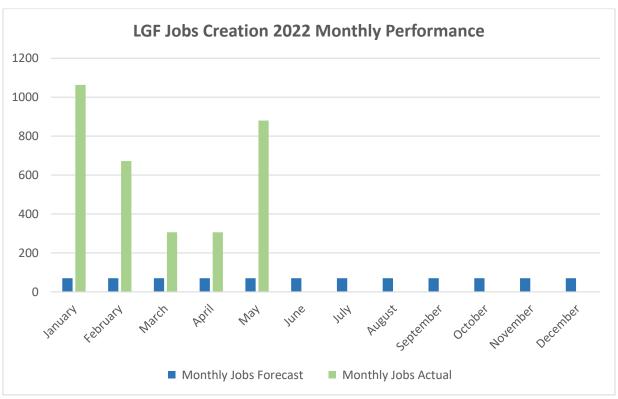
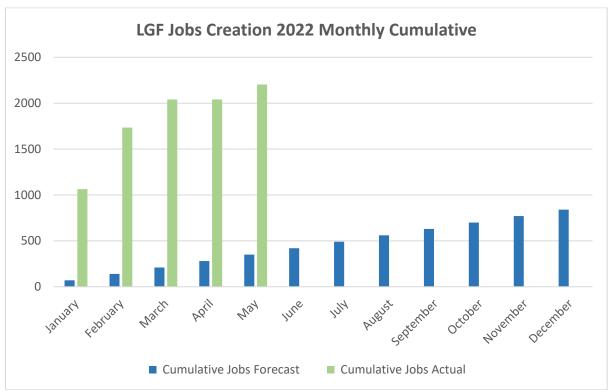
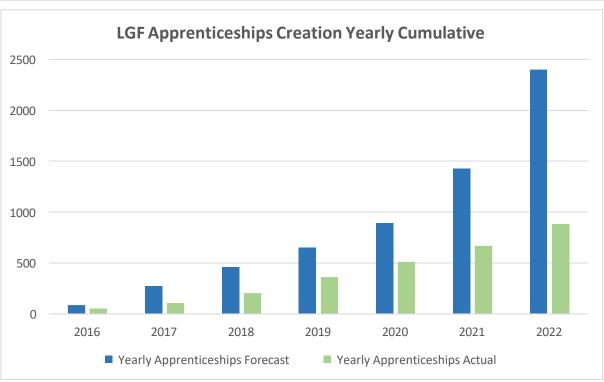
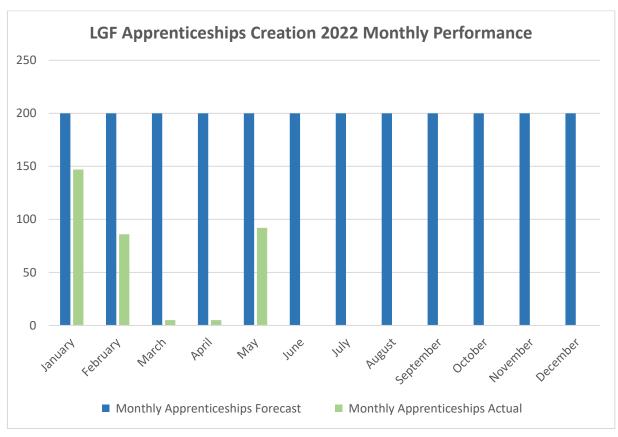
## Local Growth Fund key indicator annual performance to 31 May 2022

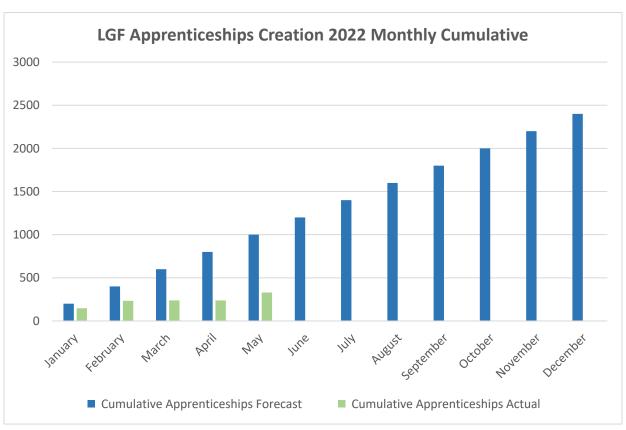


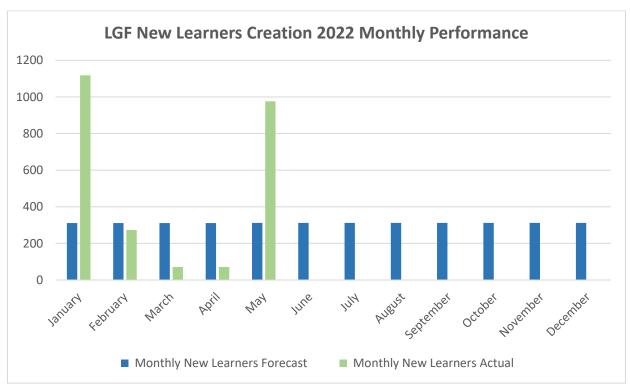


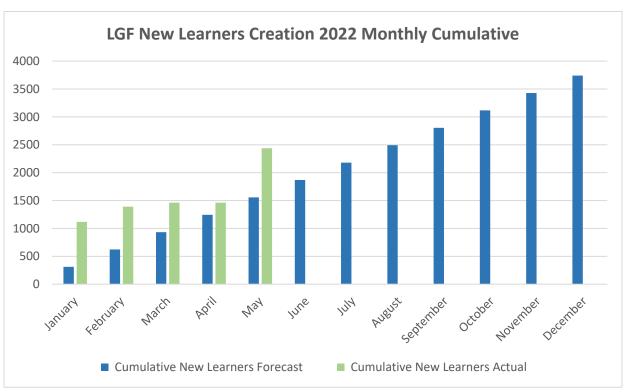






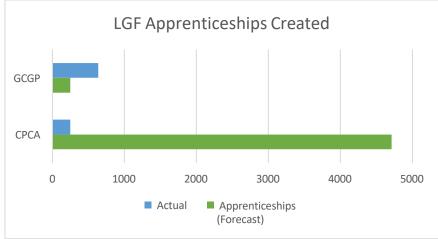


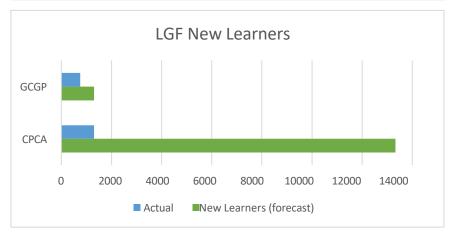




## <u>LGF project comparison – GCGP investments compared to CPCA investments</u>







LGF Project	LGF Amount	Leverage Funding	Start Date	End of Project Monitoring	Years remaining	Direct Job Creation (Forecast)	Indirect Job Creation (Forecast)	Jobs Created (Forecast)	Actual	% completion	Apprenticeships (Forecast)	Actual	% completion	New Learners Assisted on Courses to Full Qualification (Forecast)	Actual	% completed
The Business Growth Service	£5,407,000	£26,083,556	2021	2030	8	47	4692	4739	146.5	3.09%	1800	141	7.83%	1800	423	23.50%
Illumina Genomics Accelerator	£1,000,000	£29,000,000	2020	2030	8	1033	0	1033	85	8.23%	4	2	50.00%			7
Startcodon Life Science Accelerator	£3,342,250	£12,000,000	2020	2030	8	1730	3460	5190	173	3.33%						
Ascendal Transport Accelerator	£965,000	£990,000	2020	2024	2	2	200	202	3	1.49%	2	2	100%			
Medtech Accelerator	£500,000	£700,000	2016	2026	4	0	0	0	9	100%						i.
Peterborough & Fens Smart Manufacturing Association	£715,000	£688,800	2020	2025	3	143	242	385	6	1.56%						
Teraview Company Expansion	£120,000	£554,070	2018	2023	1	15	0	15	3	20.00%	3	0	0.00%			
Aerotron Company Expansion	£1,400,000	£5,600,000	2020	2025	3	140	15	155	103	66.45%	16	0	0.00%	0	15	100%
Agri-Tech Growth Initiative	£3,600,000	£1,996,000	2015	2025	3	338	0	338	384	113.61%			,			
Growing Places Fund Extension	£300,000	£200,000	2015	2016	0	320	0	320	520	162.50%	0	58	100%	2	2	100%
Signpost to Grant - CPCA Growth Hub	£200,000	£0	2016	2017	0	0	0	0	0	0.00%						
COVID Capital Growth Grant Scheme	£5,993,934.70	£0	2020	2022	0	287	0	287	216.5	75.44%						
Peterborough Builds Back Better	£800,000	£0	2020	2023	1	100	200	300	500	166.67%						
Cambridge Visitor Welcome 2021	£710,000	£60,000	2020	2023	1	60	380	440	26	5.91%						
BGS Capital Grants Scheme	£2,043,178	£0	2021	2024	2	0	1200	1200	480	40.00%		-	V			
Hauxton House Incubation Centre	£438,000	£500,000	2019	2024	2	64	46	110	53	48.18%	210	0	0.00%			
South Fenland Enterprise Park	£997,032	£997,032	2020	2024	2	30	46	76	0	0.00%						
Photocentric 3D Centre of Excellence	£1,875,000	£5,625,000	2020	2024	2	616	61	677	21	3.10%	10	1	10.00%			
Cambridge Biomedical Campus	£3,000,000	£47,200,000	2020	2027	5	880	2204	3084	0	0.00%	19	0	0.00%			
NIAB - AgriTech Start Up Incubator	£2,484,000	£2,116,000	2020	2030	8	947	770	1717	8.5	0.50%	100	0	0.00%			
NIAB - Agri-Gate Hasse Fen extension	£599,850	£921,620	2020	2025	3	65	100	165	25	15.15%	40	4	10.00%			
TWI Engineering Centre	£2,100,000	£901,063	2015	2021	0	20	35	55	82	149.09%	4	0	0.00%			3
Biomedical Innovation Centre	£1,000,000	£3,064,000	2015	2022	0	162	81	243	80	32.92%	80	30	37.50%	160	0	0%
Haverhill Epicentre - Jaynic	£2,700,000	£3,600,000	2019	2023	1	300	450	750	300	40.00%	5	0	0.00%	4	-	-
TWI Ecosystem Innovation Centre	£1,230,000	£1,270,000	2020	2025	3	2	75	77	8	10.39%						
West Cambs Innovation Park	£3,000,000	£64,300,000	2020	2025	3	380	150	530	12	2.26%					<u> </u>	
TTP Life Sciences Incubator	£2,300,000	£52,978,000	2020	2025	3	236	10	246	16	6.50%						
Aracaris Capital Living Cell Centre	£1.350.000	£1.350.000	2019	2024	2	200	0	200	57	28.50%	19	5	26.32%	1		
Whittlesey King's Dyke Crossing	£8,000,000	£21,981,478	2016	2022	0	0	0	0	150	100%						
	£11,300,000	£0	2014	2022	0	0	0	0	455	100%	280	100	35.71%	1		-
Bourges Boulevard Phase 1 & 2	£6,300,000	£0	2016	2022	0	0	0	1		D	280	100	33.7170	+		10
A47/A15 Junction 20	£7,000,000	£227,434	2015	2026	4	0	1500	1500	47	0.87%		-	0.00%			
Wisbech Access Stategy  Lancaster Way Phase 1 Loan	£1,000,000	£126,760						X.	13	7	300	0	100	2	X	
Lancaster Way Phase 2 Loan Lancaster Way Phase 2 Grant	£3,680,000 £1,445,000	£3,680,000	2017	2025	3	1020	0	1020	2356	231%	720	22	3.06%			
Ely Southern Bypass	£22,000,000	£14,000,000	2016	2022	0	0	0	0	250	100%						
Manea & Whittlesea Stations	£395,000	£2,105,000	2017	2022	0	80	0	80	58	72.50%			4	-	<u> </u>	17
CAM Promotion Company	£995,000	£283,183	2020	2021	0	60	33	93	2	2.15%						
Soham Station	£1,000,000	£0	2019	2024	2	0	0	0	40	100%						
Metalcraft Advanced Manufacturing Centre	£3,160,000	£900,000	2020	2030	8	14	30	44	1	2.27%	105	0	0.00%			
University of Peterborough Phase 1	£12,500,000	£15,035,000	2020	2027	5	250	14000	14250	414	2.91%	2100	0	0.00%	10000	0	0%
March Adult Education Skills & Training Expansion	£400,000	£50,000	2020	2022	0	141	0	141	7	4.96%	68	53	77.94%	695	252	36%
PRC Food Manufacturing Centre	£586,000	£586,000	2015	2022	0	0	0	0	0	0.00%	327	187	57.19%	372	238	63.98%
iMET Skills Training Centre	£10,473,564	£500,000	2015	2020	0	1	0	1	5	500%	752	48	6.38%	160	0	0%
CITB Construction Academy	£450,000	£496,324	2016	2021	0	1	0	1	2	200%	0	190	100%	511	511	100%
EZ Plant Centre Alconbury	£65,000	£89,000	2015	2016	0	0	0	0	0	0.00%						
Highways Academy	£363,784.30	£0	2015	2016	0	0	0	0	0	0.00%		2	7	100	0	0%
CRC Construction Skills Hub	£2,500,000	£497,360	2020	2023	1	9	600	609	2	0.33%	180	13	7.22%	686	112	16%
AEB Innovation Grant	£323,700	£336,700	2020	2023	1	15	0	15	8	53.33%	30	26	86.67%	150	631	421%
ļ	£144,107,293	£323,589,380		<u> </u>		9708	30580	40288	7127.5	17.69%	7174	882	12.29%	14636	2184	14.92%

LGF Project	LGF Amount	Leverage Funding	Start Date	End of Project Monitoring	Years remaining	Housing Units Completed (Forecast)	Actual	% completed	New Homes with New or Improved Fibre Optic Provision (Forecast)	Actual	%-completed	Length of Road Resurfaced (km) (Forecast)	Actual	%completed	Length of Newly Built Road (km) (Forecast)	Actual	%-completed	Length New Cycle Ways (km) (Forecast)	Actual	% completed	Prior Estate Grade	Post Completion Estate Grade	%completed	Land with Reduced Likelihood of Flooding (m2) (Forecast)	Actual	% completed	Homes with Reduced Flood Risk (units) (Forecast)	Actual	%completed	Commerical Properties with Reduced Flood Risk (units) (Forecast)	Actual	% completed
The Business Growth Service	£5,407,000	£26,083,556	2021	2030	8											- 4	- 3			8	i i	3		(								
Illumina Genomics Accelerator	£1,000,000	£29,000,000	2020	2030	8														Ü													
Startcodon Life Science Accelerator	£3,342,250	£12,000,000	2020	2030	8																											
Ascendal Transport Accelerator	£965,000	£960,000	2020	2024	2																											
Meditech Accelerator	£500,000	£700,000	2016	2026	4																											
Peterborough & Fens Smart Manufacturing Association	£715,000	£688,800	2020	2025	3																											
Teraview Company Expansion	£120,000	£554,070	2018	2023	1	i															į –											
Aerotron Company Expansion	£1,400,000	£5,600,000	2020	2025	3	1																										
Agri-Tech Growth Initiative	£3,600,000	£1,996,000	2015	2025	3				8 8											150						8						
Growing Places Fund Extension	£300,000	£200,000	2015	2016		1			8 8										65	8						8			-			
Signpost to Grant - CPCA Growth Hub	£200,000	£D	2016	2017					8 8							3	- 3		5	8		8	:		8	R					$\vdash$	
COVID Capital Growth Grant Scheme	£5,993,934.70	£D	2020	2022	0											-			100	66												
Peterborough Builds Back Better	£800,000	50	2020	2023	1														16	6												
Cambridge Visitor Welcome 2021	£710,000	£60,000	2020	2023	1	10	10	1	- 1					- 1					-	100	-		9	10 7						-	$\vdash$	
Cambridge Visitor Welcome 2021  BGS Capital Grants Scheme	£2,043,178	190,000	2021	2023	2		e e		-										26	44				le .					- 0		$\vdash$	
	£2,043,178 £438,000	£500,000	2019	2024	2			-							0.01	0.06	500%		100	(2)	D		100%	9							-	
Hauston House Incubation Centre	£438,000 £997,032	£500,000 £967,032	2019	2024	2	9	9	-							UDI	utb	900%		16	66	-	A	100%	9	-		1	-		-	-	
South Fenland Enterprise Park				10	-	9	e e				2			-	-	-			26	6				9 9		_	-			-		
Photocentric 3D Centre of Excellence	£1,875,000	£5,625,000	2020	2024	2										0.075	0	0%		26	6				0	5100	100%			-	1	. 0	0%
Cambridge Biomedical Campus	£3,000,000	£47,200,000	2020	2027	5	.0							-		-	- 0	- 0		26	6		i.	· ·				-			_		
NIAB - AgriTech Start Up Incubator	£2,484,000	£2,116,000	2020	2030	8	. 5			-								- 0		26	20					_							_
NIAB - Agri-Gate Hasse Fen extension	£599,850	£921,620	2020	2025	3				-		-	-					- 3		÷	2	-	4		0	150	100%			-			-
TWI Engineering Centre	£2,100,000	£901,063	2015	2021	0							-					- 3		5	2			9							_		-
Biomedical Innovation Centre	£1,000,000	£3,064,000	2015	2022	۰						-								-										-			
Haverhill Epicentre - Jaynic	£2,700,000	£3,600,000	2019	2023	1	-					-								-	2												
TWI Ecosystem Innovation Centre	£1,230,000	£1,270,000	2020	2025	3															69	1	4										
West Cambs Innovation Park	£3,000,000	£64,300,000	2020	2025	3																											
TTP Life Sciences Incubator	£2,300,000	£52,978,000	2020	2025	3							0.18	0.18	100%	0.716	0	0%	0.516	0.18	35%				84000	0	0%						
Aracaris Capital Living Cell Centre	£1,350,000	£1,350,000	2019	2024	2														S.	20												
Whittlesey King's Dyke Crossing	£8,000,000	£21,981,478	2016	2022	0	740	0	0%											Ĺ.	S.												
Bourges Boulevard Phase 1 & 2	£11,300,000	£D	2014	2022	0	801	313	39.08%				14.96	14.96	100%	3	3	100%	17.45	17.45	100%												
A47/A15 Junction 20	£6,300,000	£D	2016	2022	0	2945	209	7.10%				1	1	100%	1	1	100%															
Wisbech Access Stategy	£7,000,000	£227,434	2015	2026	4							13	0	0%					1													
Lancaster Way Phase 1 Loan Lancaster way thase 2 Loan Lancaster way thase 2 Loan	£1,000,000 £3,400,000 £1,400,000	£126,760	2017	2025	3										0.955	1.255	131%			5.5				42100	155300	360%				0	8	100%
Ely Southern Bypass	£22,000,000	£14,000,000	2016	2022	0	2000	1800	90%							17	17	100%		24	0												
Manea & Whittlesea Stations	£395,000	£2,105,000	2017	2022		į.	e e												į.	100			,									
CAM Promotion Company	£995,000	£283,183	2020	2021		l.										-			200													
Soham Station	£1,000,000	£D	2019	2024	2																											
Metalcraft Advanced Manufacturing Centre	£3,160,000	£900,000	2020	2030	8										0.07	0.07	100%	0.07	0	0%												
University of Peterborough Phase 1	£12,500,000	£15,035,000	2020	2027	5																											
March Adult Education Skills & Training Expansion	£400,000	£50,000	2020	2022												-	-		-	-												
PRC Food Manufacturing Centre	£586,000	£586,000	2015	2022												-	-		10	66												
MET Skills Training Centre	£10,473,564	£500,000	2015	2020													-		16	60												
CITB Construction Academy	£450,000	£496,324	2016	2021	0	10								- 1	1		- 9		46	100	1			P 2		-				-		
EZ Plant Centre Acorbury	265,000	£89.000	2015	2016	0								-			-	-	$\vdash$	76	44	11										-	
Highways Academy	£363,784.30	£D	2015	2016	0		C .									-	-	$\vdash$	7/6	6									-		-	
	£363,784.30 £2,500,000	£0 £497,360	2020	2016	1				-	-	-	-	-		-		- 5			27	С	-	100%				1	-			$\vdash$	_
CRC Construction Skills Hub											-								-	27	C	В	100%				-					
AEB Innovation Grant Totals	£323,700 £144,107,293	£336,700 £323,589,380	2020	2023	1	6486	2222		0			20.14	1011	55.39%	7.53	7.00		18.04	47.02		NIA	N/A	N/A	120100	160550	407.0	-		0%	1	8	0007
lotais	£144,107,293	£323,589,380				6406	2322	35.80%		٠	0%	29.14	16.14	55.39%	7.53	7.08	94.01%	18.04	17.63	97.75%	NA	NA	NA	126100	160550	127.32%	U	U	0%		۰	800%

2 3				8 3		Area of New or						- 3				- 2	2)		9	i i											· ·	
LGF Project	LGF Amount	Leverage Funding	Start Date	End of Project Monitoring	Years remaining	Improved Learning/ Training	Actual	%completed	Floorspace Rationalisation (m2) (Forecast)	Actual	%completed	Commerical Floorspace Created (m2) (Forecast)	Actual	%completed	Commerical Floorspace Refurbished (m2) (Forecast)	Actual	%completed	Commerical Floorspace Occupied (m2) (Forecast)	Actual	%completed	Commerical Businesses with Broadband Access (Forecast)	Actual	%completed	Enterprises Receiving Grant Support (Forecast)	Actual	% completed	Businesses Receiving Other Grant Support (Forecast)	Actual	%completed	Businesses Receiving Non Finantical Support (Forecast)	Actual	%completed
						Floorspace (m2) (Forecast)			(Forecast)			(Forecast)			(m2) (Forecast)			(Forecast)			Access (Forecast)			(Forecast)			(Forecast)			Support (Forecast)		
The Business Growth Service	£5,407,000	£26,083,566	2021	2030	8	:		e :	8 8			:			-	38	- 3		85	86		8		900	, 22	2.44%	9	-	:	5000	1842	37%
Illumina Genomics Accelerator	£1,000,000	£29,000,000	2020	2030	. 8	:	:		8 9			:			730	437	60%	730	437	60%			:	26	10	38%				0 ;	6	100%
Startcodon Life Science Accelerator	£3,342,250	£12,000,000	2020	2030		:	:		34.8	38	109%					- 3			8	85	8		:	:	8	8	48	14	29%	48	14	29%
Ascendal Transport Accelerator	£965,000	£990,000	2020	2024	2	:	:	8							246	246	100%	246	0	0%				3	. 0	0%	3	0	0%			
Meditech Accelerator	£500,000	£700,000	2016	2026	4		:		8 8	5 31						33	18		85	35	ξ.	ć.		. 0	. 8	100%				0 :	5	100%
Peterborough & Fens Smart Manufacturing Association	£715,000	£688,800	2020	2025	3			a :	8 3	. 3							- 3			85	ξ.	Ķ.	1		8	8	3. 3			190	30	15.79%
Teraview Company Expansion	£120,000	£554,070	2018	2023	1			la .	ę ş						991	991	100%	991	1023	103%	ę.	ę.			ε	8	8					- 9
Aerotron Company Expansion	£1,400,000	£5,600,000	2020	2025	3				5 5			54000	54000	100%	40000	40000	100%	94000	94000	100%					5	5	8 8					
Agri-Tech Growth Initiative	£3,600,000	£1,996,000	2015	2025	3												- 3							. 56	. 85	155%						
Growing Places Fund Extension	£300,000	£200,000	2015	2016	0	. 40	. 40	100%				0 .	2647	100%												5						
Signpost to Grant - CPCA Growth Hub	£200,000	£D	2016	2017	0																											
COVID Capital Growth Grant Scheme	£5,993,934.70	£D	2020	2022	0																											
Peterborough Builds Back Better	£800,000	£D	2020	2023	1								36	100%	2016	3000	149%				0	300	100%					30	100%	130	300	231%
Cambridge Visitor Welcome 2021	£710,000	£60,000	2020	2023	1										5000	660	13%													56	42	76%
BGS Capital Grants Scheme	£2,043,178	£D	2021	2024	2												-			-				240	32	13%						
Hauston House Incubation Centre	£438,000	£500,000	2019	2024	2	50	53	106%							360	349	99.7%	170	190	112%	10	10	100%		_	-						
South Fenland Enterprise Park	£997,032	£997,032	2020	2024	2							900	0	0%				900	0	0%	5	0	0%									
Photocentric 3D Centre of Excellence	£1,875,000	£5,625,000	2020	2024	2				-			5100	6171	121%			-	5100	6171	121%	1	1	100%	1	1	100%	_					
Cambridge Biomedical Campus	£3,000,000	£47.200.000	2020	2027	6			1		-	_	11398	0	0%	- 1		-	9290	0	0%	30	0	0%									
NIAB - AgriTech Start Up Incubator	£2,484,000	£2.116.000	2020	2030	8	-		1				375	338	90%	-		-	375	368	98%	15	2	13%							15	65	433%
NIAB - Agri-Gate Hasse Fen extension	£599,850	£2,116,000 £921,620	2020	2025	3		9	-	-	-	_	3/5	336	30%	1100	1150	105%	1100	375	34%	0	3	100%		3	300%			100%	130	8	6%
(C)				(C)	0						_	-				- 93	-	$\overline{}$	(0)	SHEET		,	100%		3	3.0%	·		100%		-	100%
TWI Engineering Centre	£2,100,000 £1,000,000	£901,063	2015	2021		858	858	100%			_		-		2480	2480	100%	2480	2480	100%				9			1		-	0 ,	10	90%
Biomedical Innovation Centre		£3,064,000	2015	2022	0			-	-		_	2780	2780	100%	-		-	2790	2780	100%				5 5			_			80	45	
Haverhill Epicentre - Jaynic	£2,700,000	£3,600,000	2019	2023	1			-		-		3000	3000	100%				3000	662	22%	0	30	100%		. 5	100%	0	4	100%	50	30	60%
TWI Ecosystem Innovation Centre	£1,230,000	£1,270,000	2020	2025	3						_	644	0	0%	1944	2953	152%	2588	2953	114%		. 1	100%				-			$\vdash$	-	
West Cambs Innovation Park	£3,000,000	£64,300,000	2020	2025	3						-	4650	4647	99.94%				4650	0	0%	4	4					-			$\vdash$	-	
TTP Life Sciences Incubator	£2,300,000	£52,978,000	2020	2025	3	-		-				8751	0	0%	3572	0	0%	12323	0	0%		4								$\vdash$	-	
Aracaris Capital Living Cell Centre	£1,350,000	£1,350,000	2019	2024	2							12000	12000	100%		-	- 4	12000	12000	100%	4	4					-			$\vdash$		$\vdash$
Whittlesey King's Dyke Crossing	£8,000,000	£21,981,478	2016	2022	0											-				8	4	4								$\vdash \vdash$	$\vdash$	$\vdash$
Bourges Boulevard Phase 1 & 2	£11,300,000	£D	2014	2022	0							32000	32000	100%							4	4								$\sqcup$		
A47/A15 Junction 20	£6,300,000	£D	2016	2022	0															60		6								lacksquare		
Wisbech Access Stategy Cancester Way Phase 1 Loan	£7,000,000	£227,434 £126,760	2015	2026	4														Š.	a e		4										
Cancester yeary whose a Loan	E.OESCOOL E17445/800	120000	2017	2025	3	0	258	100%				19286	26104	135%				19286	26104	135%	0	8	100%	0	6	100%				0	6	100%
Ely Southern Bypass	£22,000,000	£14,000,000	2016	2022	0							70000	0	0%					5-1	80			:			6	9					
Manea & Whittlesea Stations	£395,000	£2,105,000	2017	2022	0				9 9			60	46	79%						88	. 1	- 1	100%									
CAM Promotion Company	£995,000	£283,183	2020	2021	0											- 3	-			85			:	:								
Scham Station	£1,000,000	£D	2019	2024	2														86							5						
Metalcraft Advanced Manufacturing Centre	£3,160,000	£900,000	2020	2030	8	1108	1108	100%	1108	1108	100%	1108	1108	100%				1108	1108	100%	1	0	0%			5						
University of Peterborough Phase 1	£12,500,000	£15,035,000	2020	2027	5	4500	. 0	0%																								
March Adult Education Skills & Training Expansion	£400,000	£50,000	2020	2022	0	1322	1087	82%				0	1087	100%																		
PRC Food Manufacturing Centre	£586,000	£586,000	2015	2022	0	420	420	100%																							10	100%
IMET Skills Training Centre	£10,473,564	£500,000	2015	2020	0	2380	2380	100%												2										$\vdash$		
CITB Construction Academy	£450,000	£496,324	2016	2021	0	195	195	100%											-	400												
EZ Plant Centre Alconbury	£85,000	289,000	2015	2016	0										-		-		10	6				2			1			$\vdash$		
Highways Academy	£363,784.30	£D	2015	2016	0	432	0	0%			-								10	160				9			1					
CRC Construction Skills Hub	£363,764.30 £2.500.000	E497 3E0	2015	2023	1	1000	1000	100%							-		-	$\vdash$	26	100							1					
CRC Construction Skills Hub  AEB Innovation Grant	£2,500,000 £323,700	£497,360 £336,700	2020	2023	1	1000	1000	1,0%					- 17	-	- 9		- 19										1			$\vdash$	$\vdash$	$\vdash$
Totals	£323,700 £144,107,293	£336,700 £323,589,380	230	AUZ	'	12305	7199	60.13%	11428	1146	100.28%	226052	145963	64.57%	58429	52256	89.44%	173117	150651	87.02%	63	356	565.08%	1226	172	14.03%	51	40	00.000	5698	2413	42.35%
Totals	£144,107,203	2323,000,300				12300	1000	60.13%	1142.0	1140	100.28%	220002	140503	64.07%	00425	02200	89.44%	1/311/	100001	87.02%	80	300	565.08%	1220	1/2	14.03%	91	40	96.08%	0000	2413	42.35%

GBF Project	GBF Amount	Leverage Funding	Start Date	End of Project Monitoring	Years remaining	Direct Job Creation (Forecast)	Indirect Job Creation (Forecast)	Jobs Created (Forecast)	Actual	% completion	Apprenticeships (Forecast)	Actual	% completion	New Learners Assisted on Courses to Full Qualification (Forecast)	Actual	% completed
University of Peterborough Phase 2	£13,773,000	£1,900,000	2020	2030	8	150	390	540	146	27.04%						
ARU Peterborough Infrastructure Support	£827,000	£500,000	2020	2025	3											
Totals	£14,600,000	£2,400,000				150	390	540	146	27.04%	0	0	0%	0	0	0%

GBF Project	GBFAmount	Leverage Funding	Start Date	End of Project Monitoring	Years remaining	Housing Units Completed (Forecast)	Actual	%completed	New Homes with New or Improved Fibre Optic Provision (Forecast)	Actual	% completed	Length of Road Resurfaced (km) (Forecast)	Actual	%completed	Length of Newly Built Road (km) (Forecast)	Actual	% completed	Length New Cycle Ways (km) (Forecast)	Actual	% completed	Prior Estate Grade	Post Completion Estate Grade	%completed	Land with Reduced Likelihood of Flooding (m2) (Forecast)	Actual	% completed	Homes with Reduced Flood Risk (units) (Forecast)	Actual	%completed	Commerical Properties with Reduced Flood Risk (units) (Forecast)	Actual	% completed
University of Peterborough Phase 2	£13,773,000	£1,900,000	2020	2030	8							0.5	0	0%	0.5	0	0%															
ARU Peterborough Infrastructure Support	£827,000	£500,000	2020	2025	3																											
Totals	£14,600,000	£2,400,000				0	0	0%	0	0	0%	0.5	0	0%	0.5	0	0%	0	0	0%	N/A	NA	N/A	0	0	0%	0	0	0%	0	0	0%

GBF Project	GBF Amount	Leverage Funding	Start Date	End of Project Monitoring	Years remaining	Area of New or Improved Learning/Training Floorspace (m2) (Forecast)	Actual	%-completed	Floorspace Rationalisation (m2) (Forecast)	Actual	%-completed	Commerical Floorspace Created (m2) (Forecast)	Actual	% completed	Commerical Floorspace Refurbished (m2) (Forecast)	Actual	%completed	Commerical Floorspace Occupied (m2) (Forecast)	Actual	% completed	Commerical Businesses with Broadband Access (Forecast)	Actual	%completed	Enterprises Receiving Grant Support (Forecast)	Actual	% completed	Businesses Receiving Other Grant Support (Forecast)	Actual	% completed	Businesses Receiving Non Financial Support (Forecast)	Actual	% completed
University of Peterborough Phase 2	£13,773,000	£1,900,000	2020	2030	8							1820	0	0%				1820	0	0%	45	0	0%							45	0	0%
ARU Peterborough Infrastructure Support	£827,000	£500,000	2020	2025	3																											
Totals	£14,600,000	£2,400,000				0	0	0%	0	0	0%	1820	0	0%	0	0	0%	1820	0	0%	45	0	0%	0	0	0%	0	0	0%	45	0	0%

LGF Recycled Project	LGF Recycled Amount	Leverage Funding	Start Date	End of Project Monitoring	Years remaining	Direct Job Creation (Forecast)	Indirect Job Creation (Forecast)	Jobs Created (Forecast)	Actual	% completion	Apprenticeships (Forecast)	Actual	% completion	New Learners Assisted on Courses to Full Qualification (Forecast)	Actual	% completed
Business Growth Service Grants Investment						0	1200	1200	550	45.8%						
Category 1																
CRC Specialist Equipment			2021	2026	4						100	37	37%			
University of Peterborough Phase 3																
Totals	£0	£0	•		•	0	1200	1200	550	<b>45</b> .83%	100	37	37%	0	0	0%

Being updated before June - will also split out cat 1 line into 3 lines and add a cat 2 line

LGF Recycled Project	LGF Recycled Amount	Leverage Funding	Start Date	End of Project Monitoring	Years remaining	Housing Units Completed (Forecast)	Actual	% completed   wit   Impr   Opti	th New or oved Fibre c Provision forecast)	Actual %o	completed R	Length of Road Resurfaced (km) (Forecast)	Actual	% completed	Length of Newly Built Road (km) (Forecast)	Actual	% completed	Length New Cycle Ways (km) (Forecast)	Actual	% completed	Prior Estate Grade	Post Completion Estate Grade	% completed	Land with Reduced Likelihood of Flooding (m2) (Forecast)	Actual	% completed	Homes with Reduced Flood Risk (units) (Forecast)	Actual	% completed	Commerical Properties with Reduced Flood Risk (units) (Forecast)	Actual	% completed
Business Growth Service Grants Investment																																
Category 1																																
CRC Specialist Equipment			2021	2026	4																											
University of Peterborough Phase 3																																
Totals	£0	£0				0	0	0%	0	0	0%	0	0	0%	0	0	0%	0	0	0%	N/A	N/A	N/A	0	0	0%	0	0	0%	0	0	0%

Being updated before June - will also split out cat 1 line into 3 lines and add a cat 2 line

LGF Recycled Project	LGF Recycled Amount	Leverage Funding	Start Date	End of Project Monitoring	Years remaining	Area of New or Improved Learning/ Training Floorspace (m2) (Forecast)	Actual	% completed	Floorspace Rationalisation (m2) (Forecast)	Actual	% completed	Commerical Floorspace Created (m2) (Forecast)	Actual	% completed	Commerical Floorspace Refurbished (m2) (Forecast)	Actual	% completed	Commerical Floorspace Occupied (m2) (Forecast)	Actual	% completed	Commerical Businesses with Broadband Access (Forecast)	Actual	% completed	Enterprises Receiving Grant Support (Forecast)	Actual	% completed	Businesses Receiving Other Grant Support (Forecast)	Actual	% completed	Businesses Receiving Non Finanical Support (Forecast)	Actual	% completed
Business Growth Service Grants Investment																								241	0	0%						ı
Category 1																																
CRC Specialist Equipment			2021	2026	4																											
University of Peterborough Phase 3																																
Totals	£0	£0				0	0	0%	0	0	0%	0	0	0%	0	0	0%	0	0	0%	0	0	0%	241	0	0%	0	0	0%	0	0	0%

Being updated before June - will also split out cat 1 line into 3 lines and add a cat 2 line