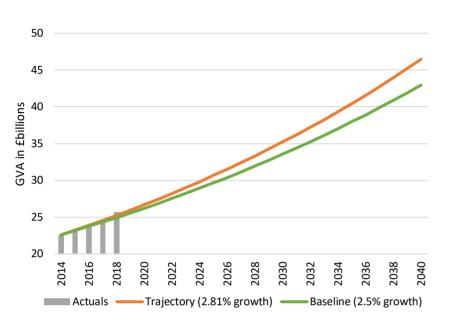
#### Sources:

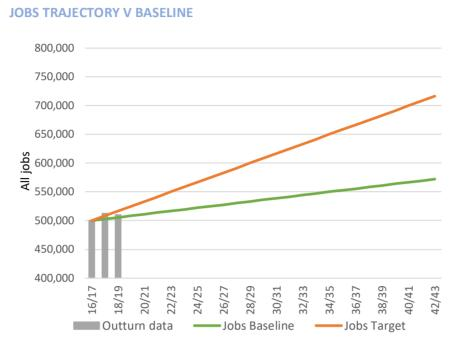
**Baseline: Current trend without Devolution Deal interventions** Outturn data source: GVA and Jobs - Office of National Statistics (ONS); Housing - Council Annual Monitoring Reports/CambridgeshireInsights.

### **SKILLS COMMITTEE**

# COMBINED AUTHORITY PERFORMANCE DASHBOARD **DEVOLUTION DEAL TRAJECTORY**

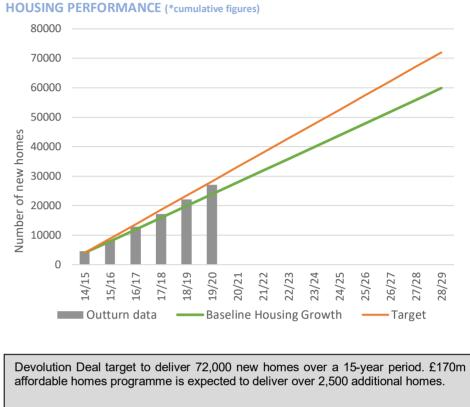


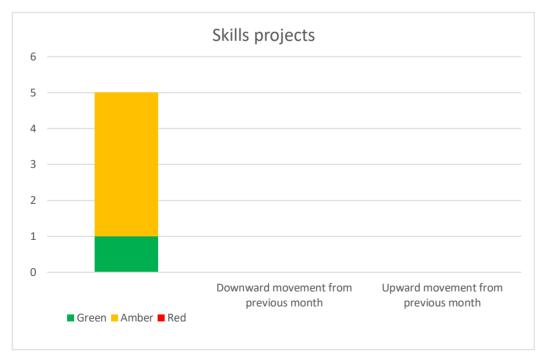
This has been updated in line with National Reporting standards. The CPCA Devolution Deal committed to doubling GVA over 25 years with 2014 as the baseline. To achieve this target the CPIER identified the region would require annual growth of 0.31% on top of the 2.5% baseline growth.



Target is derived through the CPIER by the GL Hearn report with a high growth scenario of 9,400 additional job growth per annum and a baseline of 4,338 jobs per annum.

# **Combined Authority Skills Project Profile:**





| Skills projects |  |
|-----------------|--|
| RAG status      |  |
| Green           |  |
|                 |  |
| Amber           |  |
| Amber           |  |
| Amber           |  |
| Amber           |  |
|                 |  |

#### **GVA TRAJECTORY V BASELINE**

Data as at the end of May 2021