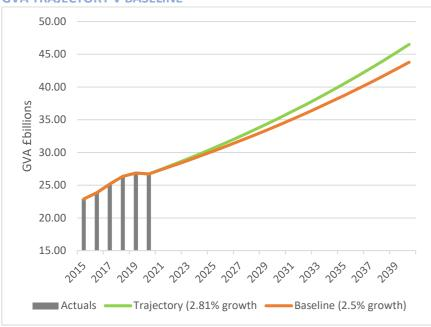
#### Sources:

Baseline: Current trend without Devolution Deal interventions
Outturn data source: GVA and Jobs - Office of National Statistics (ONS);
Housing - Council Annual Monitoring Reports/CambridgeshireInsights.

### **Skills Committee**

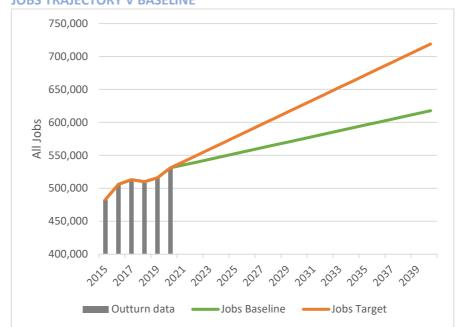
# Combined Authority Performance Dashboard Devolution Deal Trajectory

#### **GVA TRAJECTORY V BASELINE**



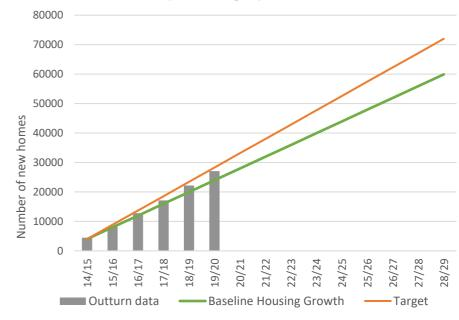
This has been updated in line with National Reporting standards. The CPCA Devolution Deal committed to doubling GVA over 25 years with 2014 as the baseline. To achieve this target the CPIER identified the region would require annual growth of 0.31% on top of the 2.5% baseline growth.

#### **JOBS TRAJECTORY V BASELINE**



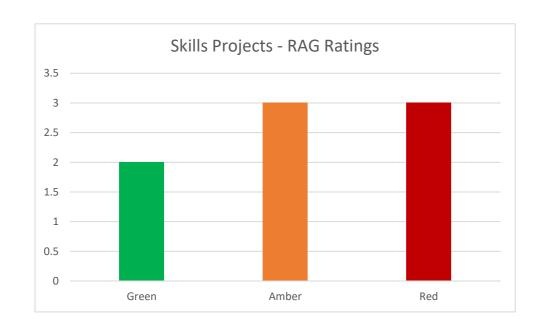
Target is derived through the CPIER by the GL Hearn report with a high growth scenario of  $9,\!400$  additional job growth per annum and a baseline of  $4,\!338$  jobs per annum.

#### **HOUSING PERFORMANCE** (\*cumulative figures)



Devolution Deal target to deliver 72,000 new homes over a 15-year period. £170m affordable homes programme is expected to deliver over 2,500 additional homes.

## **Combined Authority Skills Project Profile:**



Skills projects	
Project	RAG status
Adult Education Budget (AEB)	Green
Growth Works (Business Growth Service)	Amber
University of Peterborough Phase 1	Green
University of Peterborough Phase 2	Red
University of Peterborough Phase 3	Amber
Skills Bootcamps Wave 3	Amber
Health & Care Sector Work Academy (HCSWA)	Red
Multiply	Red

Data as at the end of January 2022